



Scrap Metal Market Update

*NO INVESTMENT ADVICE The Content is for informational purposes only, you should not construe any such information or other material as legal, tax, investment, financial, or other advice.

*This was written as an individual and not as representative of employer.



Dow Jones Industrial Average



*Source: Barchart.com

2



Shiller PE Ratio



*Source: Multpl

3

Fear and Greed



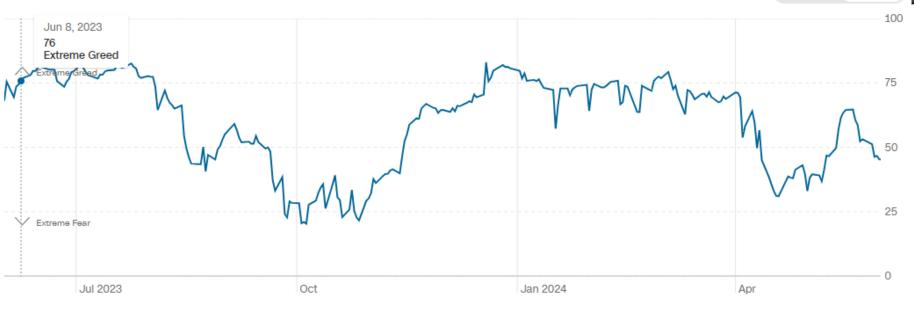
LIEBH

Fear & Greed Index

What emotion is driving the market now? Learn more about the index

4

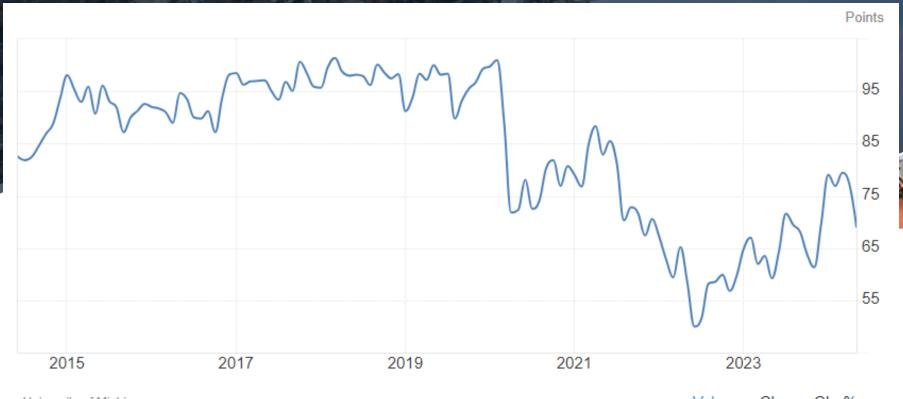
Overview Timeline



*Source: CNN Money



Consumer Confidence



University of Michigan

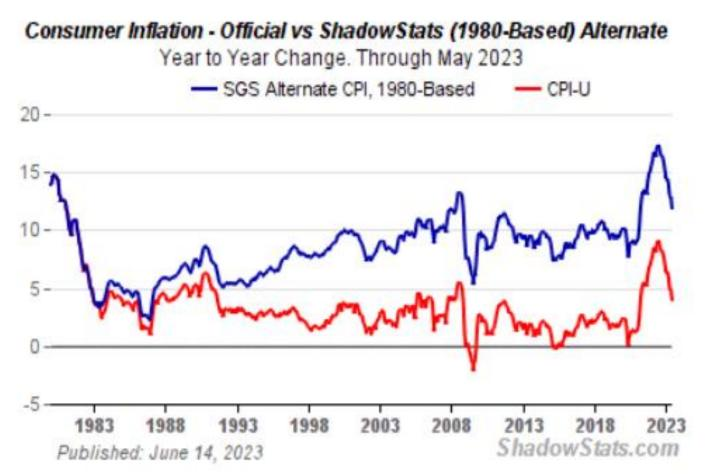
Value Chg Chg%

*Source: Trading Economics

5



6

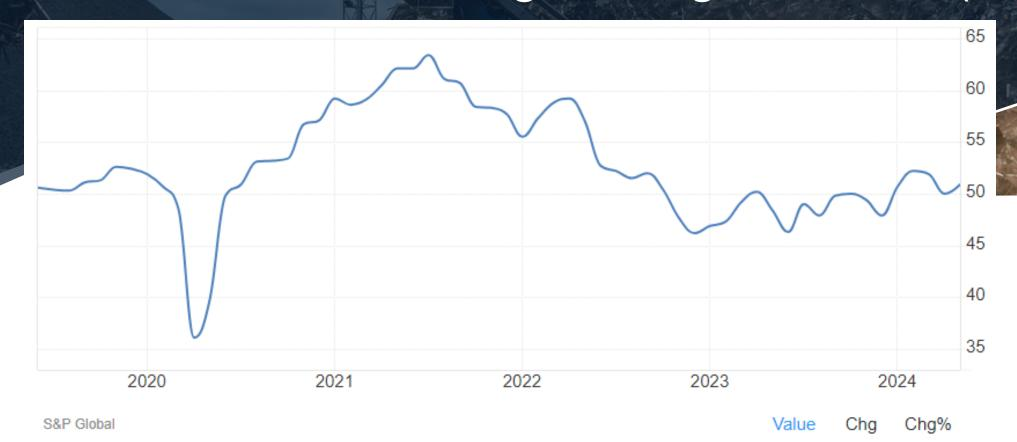


*Source: Shadowstats.com



United States Purchasing Managers Index (PMI)

7



*Source: Trading Economics

Crude OI WT



8



BEST

*Source: Investing.com



Iron Ore 62% Fe, CFR China

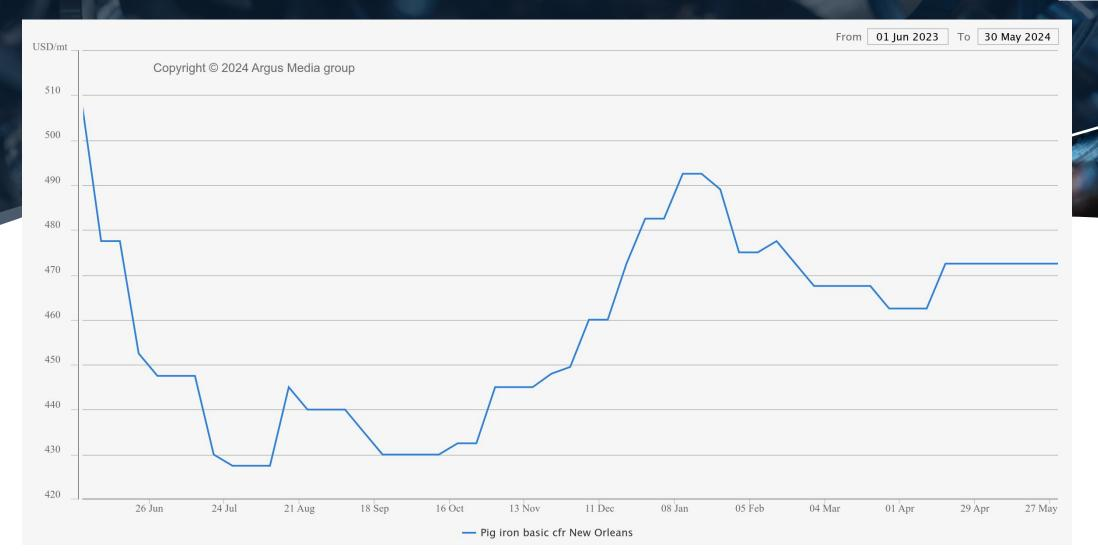
9



*Source: Trading Economics

Pig iron Export, cfr New Orleans





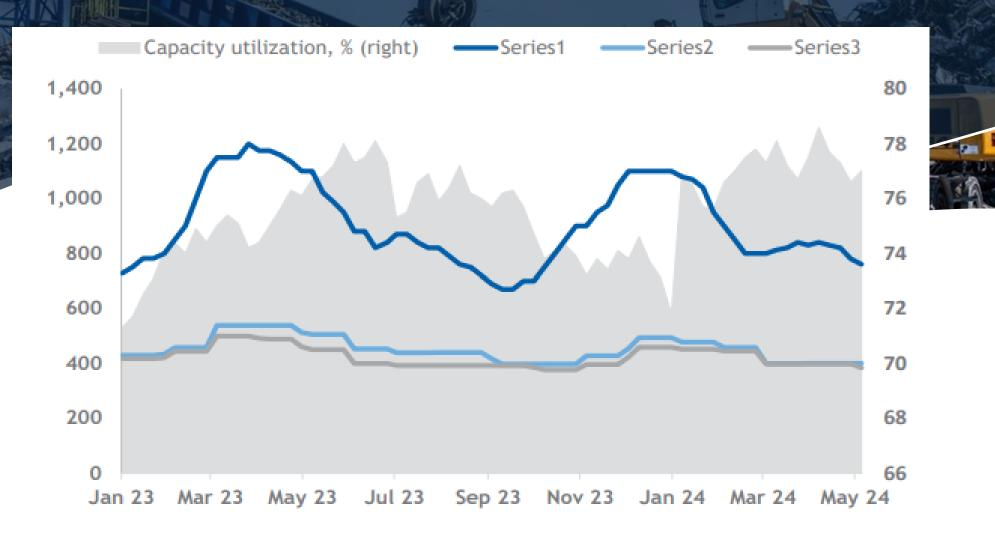
*Source: Argus Media



LIEBH

Crude Steel Production

11

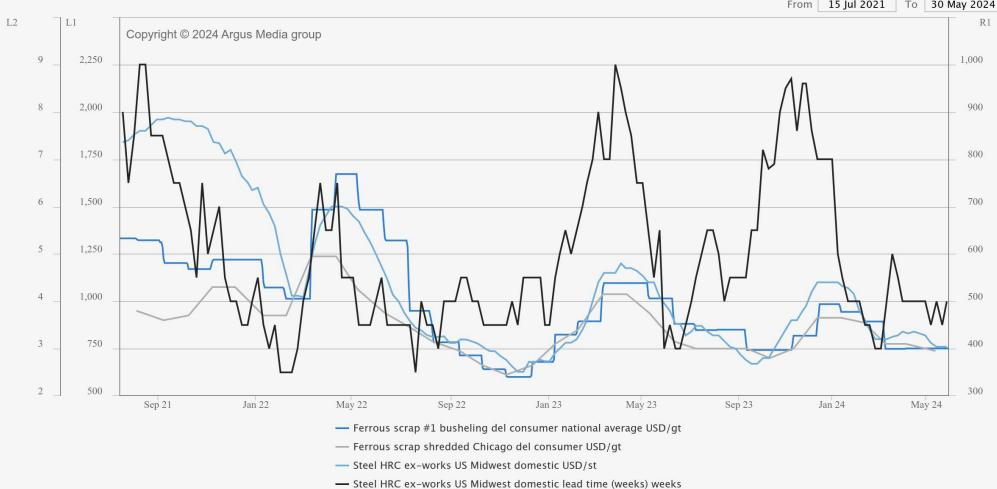


*Source: Argus Media

Steel Lead Times

12





From 15 Jul 2021 To 30 May 2024

*Source: Trading Argus Media



13



*Source: Investing.com

US Steel Imports

14





*Source: Steel.org



Shanghai Steel Rebar

15



*Source: Trading Economics

16

HRC Indicative Curve



CME Midwest HRC

CME HRC NW Europe

MONTH	OPTIONS	CHART	LAST	CHANGE	PRIOR SETTLE		MONTH	OPTIONS	CHART	LAST	CHANGE	PRIOR SETTLE
HRCM4	ОРТ	al	-	-	772.00		MAY 2024 EHRK4	OPT	al	-	-	632.00
HRCN4	ОРТ	al	771.00	-10.00 (-1.28%)	781.00	NAME AND A	EHRM4	OPT	al	-	-	645.00
HRCQ4	ОРТ	at	_	-	823.00		JUL 2024 EHRN4	OPT	at	-	-	660.00
SEP 2024 HRCU4	ОРТ	at	-	-	829.00		AUG 2024 EHRQ4	ОРТ	at	-	-	665.00
							SEP 2024 EHRU4	OPT	al	-	-	675.00

17

Copper





*Source: Trading Economics



Zorba 95/2 delivered US Consumer

18



*Source: Davis Index & trading economics



LME Nickel

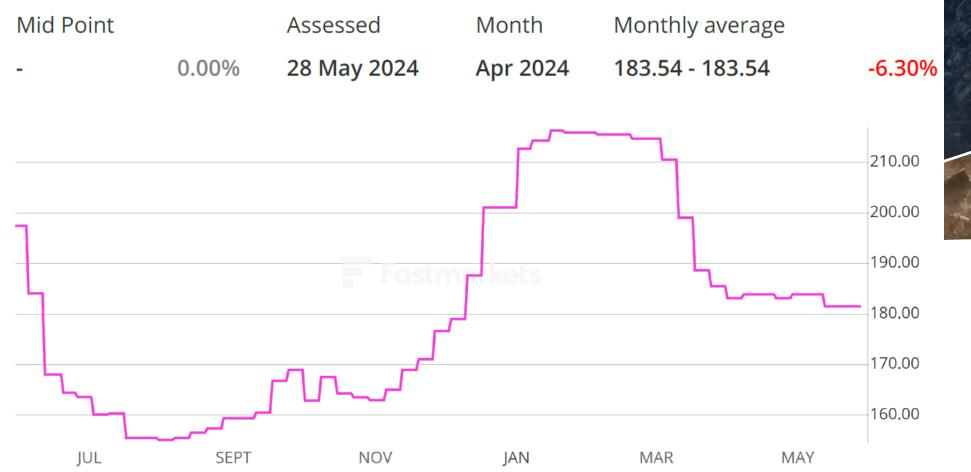


19

*Source: Davis Index

Steel Scrap Shredder Feed

20

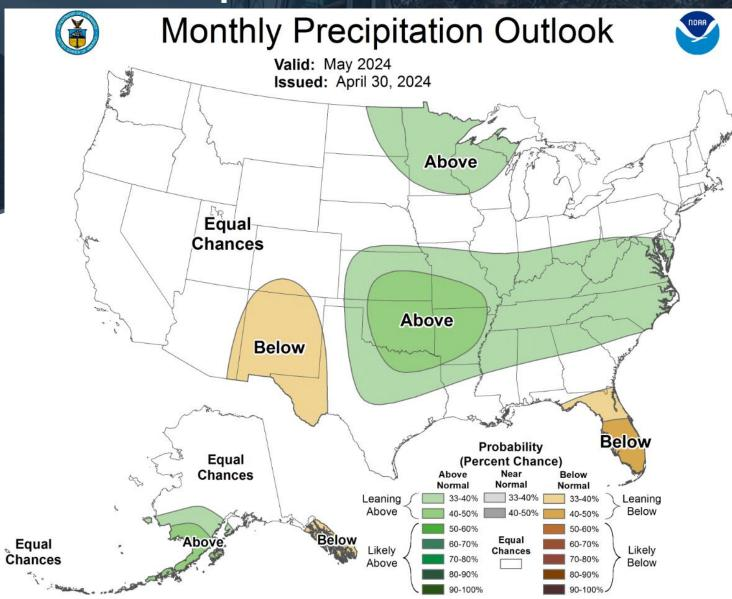


BEST SCRAPEVE

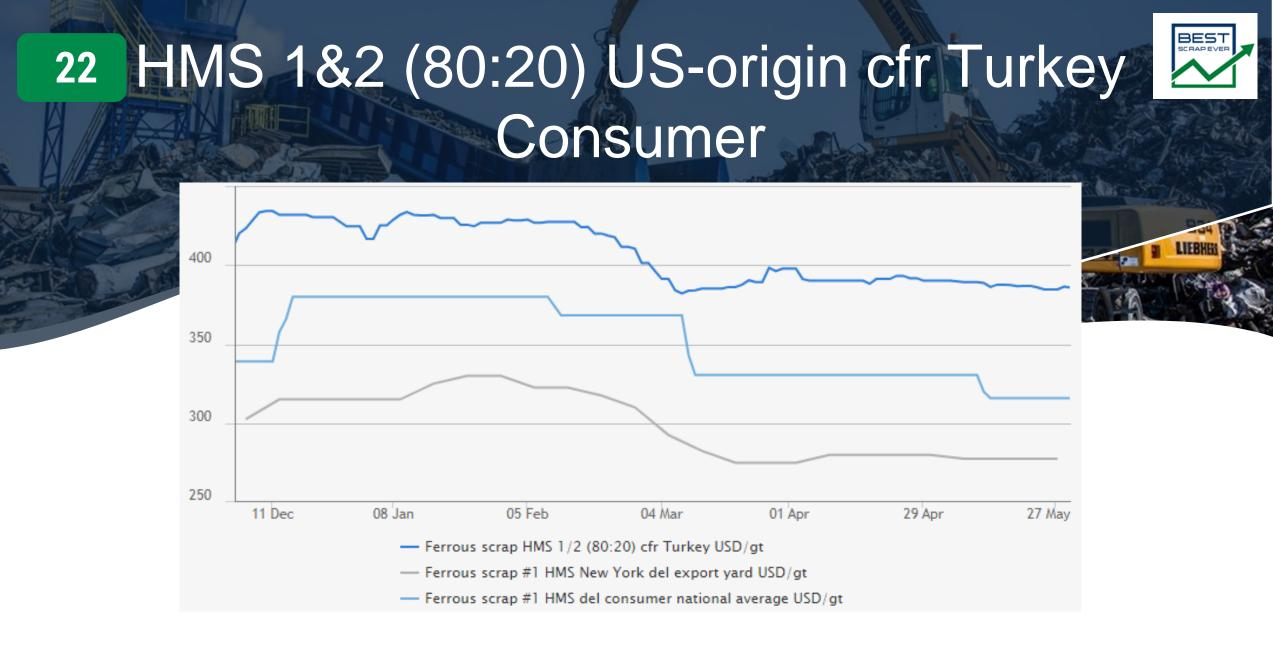
*Source: FastMarkets AMM

Precipitation Prediction

21



*Source: NOAA

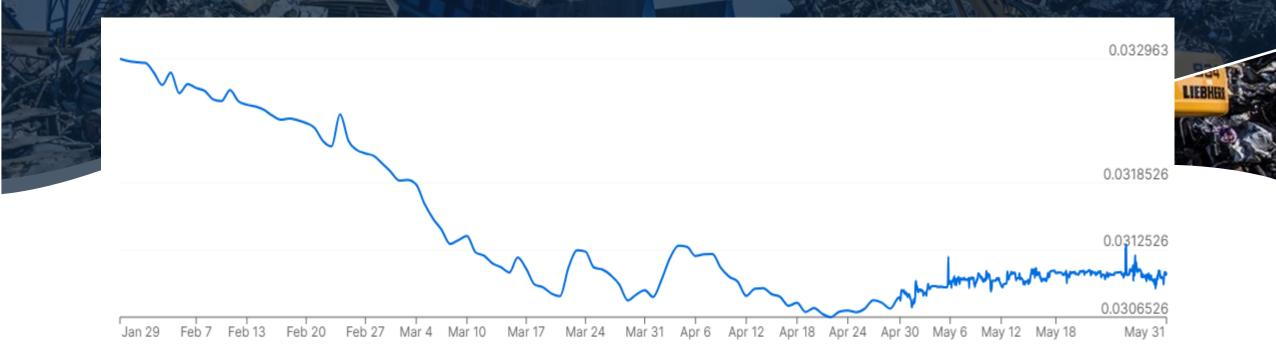


*Source: Argus Media



Turkey Lira to US Dollar

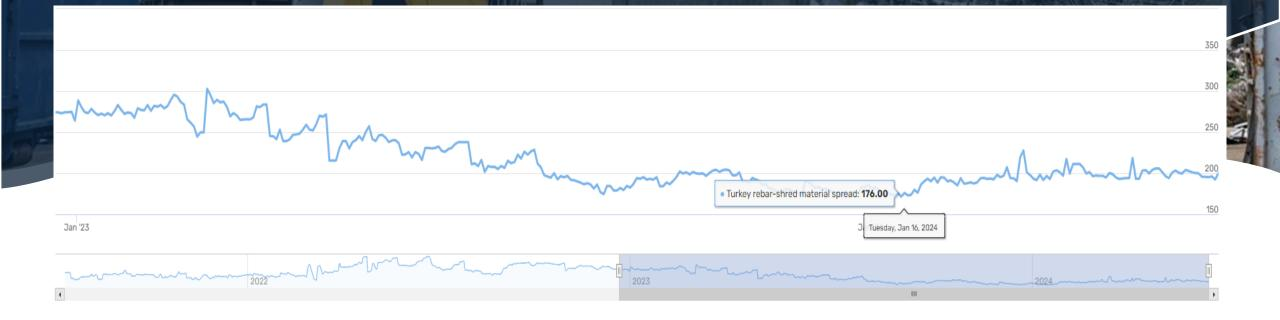
23





Turkey Rebar-Scrap Spread

24



*Source: Davis Index



Scrap Metal Indicative Curve

CME Midwest Bush

25

			and the second second	
MONTH	CHART	LAST	CHANGE	PRIOR SETTLE
JUN 2024 BUSM4	al	421.00	-5.00 (-1.17%)	426.00
JUL 2024 BUSN4	al	426.00	+1.00 (+0.24%)	425.00
AUG 2024 BUSQ4	al	-	-	435.00
BUSU4	al	-	-	450.00
OCT 2024 BUSV4	al	-	-	455.00

LME HMS Turkey





Scrap Metal Indicative Curve



CME Midwest Bush





*Source: CME Group / LME

27



Yield Factors

	[1] S. 199 (1997) 197 (1997)		
Grade	Price	Yield	Adjusted Cost
Pig Iron	\$503	95%	\$528.95
Busheling	\$400	95%	\$421.05
5' PS	\$365	95%	\$384.21
#1 HMS	\$316	90%	\$351.11
Shredded	\$384	88%	\$436.36
Machine Shop Turnings	\$211	75%	\$281.33

*Source: Argus Media, National Average.

*Pig Iron CFR New Orleans plus ~\$30 / Ton for freight consideration. *Yields are industry estimates.



NEWSLETTER Recycled 360 by Recycled

. . .

Recycled Media is bringing you an industry wrap up at the start of each month.

Love the Recycled Metal Industry?

Join over 4,500+ subscribers talking all things recycling on Linkedin at the link below: https://rb.gy/xtlv06



